

The Watergardens

CANBERRA



Table of Contents



Welcome to The Watergardens

PG 5



Discover a Living, Layered Landscape

PG 27



Live in Verdant Luxury



Reach for Conveniences



Connect with the Great Singapore Outdoors

PG 61

PG 65



Progress with a **Growing Region**

Winning Partnership between Trusted Developers

PG 70

PG 4

PG 54



Welcome to The Watergardens Step into the calm. The Watergardens beckons you to a whole new realm of quiet amidst invigorating springs. Immerse yourself in an idyllic, sensorial homescape with organic, naturalistic pools encircling lush, enchanting gardens. Live luxuriously with 65 facilities thoughtfully embedded across 3 thematic, immersive zones in a sprawling resort setting. Soak in the petrichor of water and green. You are home.







- A Arrival Court
- B Guard House
- Side Gate
- Management Office

Basement

- Bicycle parking
- Bin Centre
- G Substation
- H Genset
- Water Tank

- Water Hammocks
- 50m Lap Pool
- 3 Jacuzzi Lounger
- 4 Cabana Deck
- 5 Party Jacuzzi
- 6 Jacuzzi Alcove
- 7 Waterwall Courtyard
- 8 Forest Pool
- 9 Water Jet Terrace
- 10 Sun Pool
- 11 Rain Pool
- 12 Water Play Slide
- 13 Jacuzzi Island
- 14 Aqua Gym Pool
- 15 Reflective Pool
- 16 Children's Pool
- 17 Tranquil Spring

The Gardens


- 18 Pebbles Gravel Pods
- Rocks & Reflexology trail
- Garden Hammocks
- 21 Blossom Garden
- 22 Flower Garden
- Recreation Lawn
- Sculpture Garden
- 25 Garden Lounger
- Swing Garden
- 27 Play Lawn
- Fun Trail
- Whimsical Play Garden
- 30 Yoga Lawn
- Jogging Trail
- 32 Meadow Garden
- 33 Forest Cocoon
- 34 Teepee Decks
- Pet's Run
- 36 Terrace Gardens
- 37 Spice and Scent Garden
- 38 Hedge Garden
- 39 Swale Garden
- 40 Fireflies Garden
- 41 Green Lawn
- 42 Garden Lawn
- 43 Outdoor Chess Garden

The Social

- Early Childhood Development Centre Facility (ECDC)
- 45 Grill Pavilion (BBQ 1)
- Savory Gardens & Harvest Pavilion
- 47 Gym
- 48 Function Room 1
- 49 Function Room 2
- 50 Waterfront Party Pavilion (BBQ 2)
- Music Room
- 52 Games Room
- 53 Karaoke Room
- 54 Function Room 3
- 55 Outdoor Gym
- 56 Fitness Pavilion
- Dining Pavilion
- 58 Gourmet Pavilion
- 59 Reading Corner
- 60 Meditation Pavilion
- ⁶¹ Floating Pavilion








Water Play Slide

Fun and adventure awaits young tots here, where they can swoosh down the slippery slide all day long surrounded by layers of greens creating a little jungle-like world of their own.



50m Lap Pool

Clear your mind by diving into the blues for a long, refreshing swim.

Rejuvenate your senses after at the jacuzzi bays along the 50-metre lap pool. Or simply wind down for quiet moments at the Cabana Deck.










Teepee Decks

Lounge around in little novelesque hideouts dotting around the landscape. Or spontaneously pitch your own teepees for added fun. Have a cosy gathering away from the noise of the crowd and the harsh elements of the day.

*Teepees are for illustration only.



Swing Garden

Keep active while enjoying a dose of fresh air, or take some time off laughing yourselves silly on rope swings.









Gourmet Pavilion

A memorable alfresco dining experience to charm your loved ones. Wine and dine in an elegant ambience surrounded by greenery and starry halos of light.



Gym

Sweat it out and keep track of fitness goals at the gym, which fronts a captivating view of the surrounding landscape and the 50-metre lap pool.






Function Room 2

Celebrate special occasions with a hearty spread in a sleekly-furnished, fun and energetic space fit for children's parties.



Function Room 3

Host guests against a peaceful backdrop of water and greens in the comfort of the indoors. Create memories with family and friends with a casual cookout or a mini garden party.



Savory Gardens & Harvest Pavilion

Hone your green fingers and try your hand at gardening fresh vegetables and herbs in this dedicated space for workshops, where farm-to-table dining is made easy and accessible. With guided programs* to grow and maintain edible gardens, residents can become happy go-greeners.

*Subject to terms and conditions.

KALE

Farm-to-Table Made Possible

With the right farming knowledge and technology, living spaces can be easily turned into sustainable edible gardens. Monthly hands-on workshops* by experts help kickstart your journey into growing your very own fresh, organic produce at home.



TOMATO

A juicy, zesty fruit infused with vitamins. Get your skin glowing by eating more tomatoes, easily incorporated in soups, salads and sandwiches.



Root zone watering, typically once a day



≥ 6hr of Sunlight



Condiments, Soups, Pastas, Salads, Sandwiches, Roasts



MINT

One of the easiest herbs to grow, mint has a wide range of uses besides seasoning food. Mint is great for home remedies as it is a natural pain reliever.

Typically once a day



Condiments, Salads, Teas, Desserts, Garnish



EGGPLANT

The beautiful, glossy eggplant can create nutritious and hearty meat-free meals for those adapting to a vegetarian lifestyle.



typically once a day






Ο Curries, Stews, Roasts



Root zone watering, typically once a day



≥ 6hr of Sunlight Curries, Stews, Roasts



BASIL

Known as a superfood rich in fibre, vitamins and antioxidants, the crunchy texture of kale makes it a delicious guilt-free snack.

Typically once a day

Emanating a lovely fragrance, basil is a versatile herb that comes in many forms to complement a wide range of cuisines.

- O- ≥ 4hr of Sunlight



Typically once a day






Asian Fare, Pastas,



Also known as lady's finger, okra is hardy plant that will be a delight to grow for new gardening enthusiasts. Commonly used in curries and stews for its natural thickening properties.



Live in Verdant Luxury

Every home in The Watergardens is a safe haven of comfort and respite nestled in a harmonious landscape of water and green. Nature meets modern living with state-of-the-art facilities and smart home technologies integrated within well-planned interiors. Individuals and multi-generational families alike can find a place of their own in this sublime low-rise, private estate.





Choice Units

2C5 2C5

27	CANBERR	A DRIVE					
	1	2	3	4	5	6	7
5	2C5	2P2-PH	3C2-PH	2C2	2P3-PH	3C4-PH	20
4	2C5	2P2	3C2	2C2	2P3	3C4	20
3	205	202	303	202	202	204	20

2C2

2C2

2P3

2P3

2C5

2C5

29	CANBERR	A DRIVE				
	8	9	10	11	12	13
5	2P5-PH	2PS2-PH	2PS2-PH	2C3	3C3-PH	3C2-PH
4	2P5	2PS2	2PS2	2C3	3C3	3C2
3	2P5	2PS2	2PS2	2C3	3C3	3C2
2	2P5	2PS2	2PS2	2C3	3C3	3C2
1	2P5	2PS2	2PS2	2C3	3C3	3C2

31	CANBERR	A DRIVE					
	14	15	16	17	18	19	
5	2C1	3C2-PH	2P1-PH	2C1	3C1-PH	2P1-PH	
4	2C1	3C2	2P1	2C1	3C1	2P1	
3	2C1	3C2	2P1	2C1	3C1	2P1	
2	2C1	3C2	2P1	2C1	3C1	2P1	
1	2C1	3C2	2P1	2C1	3C1	2P1	

33	CANBERR	A DRIVE					
	20	21	22	23	24	25	
5	2C1	2P1-PH	3C2-PH	2C1	2P1-PH	3C1-PH	
4	2C1	2P1	3C2	2C1	2P1	3C1	
3	2C1	2P1	3C2	2C1	2P1	3C1	
2	2C1	2P1	3C2	2C1	2P1	3C1	
1	2C1	2P1	3C2	2C1	2P1	3C1	

35	CANBERR	A DRIVE				
	26	27	28	29	30	31
5	2P5-PH	2P3-PH	3C2-PH	2C3	3C3-PH	2P3-PH
4	2P5	2P3	3C2	2C3	3C3	2P3
3	2P5	2P3	3C2	2C3	3C3	2P3
2	2P5	2P3	3C2	2C3	3C3	2P3
1	2P5			2C3	3C3	2P3

27						
37	CANBERR 32	A DRIVE 33	34	35		
5	2P7-PH	4P2-PH	3PS3-PH	4P2-PH		
4	2P7	4P2	3PS3	4P2		
3	2P7	4P2	3PS3	4P2		
1	2P7 2P7	4P2 4P2	3PS3 3PS3	4P2 4P2		
	271	41 2	3733	41 2		
39	OANDEDD	4 DDIVE				
33	CANBERR 36	37	38	39		
-						
5	4P1-PH	3PS2-PH	3PS2-PH	4P1-PH		
4	4P1	3PS2	3PS2	4P1		
3	4P1	3PS2	3PS2	4P1 4P1		
	4P1 4P1	3PS2 3PS2-P	3PS2 3PS2-P	4P1 4P1		
	41.1	01 02 1	01 02 1	41.1		
41						
41	CANBERR		40	40		
	40	41	42	43		
5	4P2-PH	3PS3-PH	4P2-PH	2P7-PH		
4	4P2	3PS3	4P2	2P7		
_	450	0000	450	007		
3	4P2	3PS3	4P2	2P7		
2	4P2	3PS3	4P2	2P7		
1	4P2 4P2	3PS3 3PS3	4P2	2P7		
1	4P2 4P2 CANBERR	3PS3 3PS3 A DRIVE	4P2 4P2	2P7 2P7	49	5
43	4P2 4P2 CANBERR 45	3PS3 3PS3 A DRIVE 46	4P2 4P2 47	2P7 2P7 48	49	
43	4P2 4P2 CANBERR 45 3C2-PH	3PS3 3PS3 A DRIVE 46 3C3-PH	4P2 4P2 47 2C4	2P7 2P7 48 3PS1-PH	3C2-PH	2P5
43	4P2 4P2 CANBERR 45 3C2-PH 3C2	3PS3 3PS3 A DRIVE 46 3C3-PH 3C3	4P2 4P2 47 2C4 2C4	2P7 2P7 48 3PS1-PH 3PS1	3C2-PH 3C2	2P5
2 1 43 5 4 3	4P2 4P2 CANBERR 45 3C2-PH 3C2 3C2	3PS3 3PS3 A DRIVE 46 3C3-PH 3C3 3C3	4P2 4P2 47 2C4 2C4 2C4	2P7 2P7 48 3PS1-PH 3PS1 3PS1	3C2-PH 3C2 3C2	2P5 2F 2F
2 1 43 5 4 3 2	4P2 4P2 CANBERR 45 3C2-PH 3C2 3C2 3C2	3PS3 3PS3 A DRIVE 46 3C3-PH 3C3 3C3 3C3	4P2 4P2 47 2C4 2C4 2C4 2C4	2P7 2P7 48 3PS1-PH 3PS1 3PS1 3PS1	3C2-PH 3C2 3C2 3C2	2P5 2F 2F 2F
2 1 43 5 4 3	4P2 4P2 CANBERR 45 3C2-PH 3C2 3C2	3PS3 3PS3 A DRIVE 46 3C3-PH 3C3 3C3	4P2 4P2 47 2C4 2C4 2C4	2P7 2P7 48 3PS1-PH 3PS1 3PS1	3C2-PH 3C2 3C2	2P5 2F 2F 2F
2 1 43 5 4 3 2 1	4P2 4P2 CANBERR 45 3C2-PH 3C2 3C2 3C2 3C2	3PS3 3PS3 A DRIVE 46 3C3-PH 3C3 3C3 3C3 3C3	4P2 4P2 47 2C4 2C4 2C4 2C4	2P7 2P7 48 3PS1-PH 3PS1 3PS1 3PS1	3C2-PH 3C2 3C2 3C2	2P5 2F 2F 2F
2 1 43 5 4 3 2 1	4P2 4P2 CANBERR 45 3C2-PH 3C2 3C2 3C2 3C2	3PS3 3PS3 A DRIVE 46 3C3-PH 3C3 3C3 3C3 3C3 A DRIVE	4P2 4P2 4P2 47 2C4 2C4 2C4 2C4 2C4 2C4	2P7 2P7 48 3PS1-PH 3PS1 3PS1 3PS1 3PS1	3C2-PH 3C2 3C2 3C2	2P5 2F 2F 2F
43 5 4 3 2 1	4P2 4P2 4P2 CANBERR 45 3C2-PH 3C2 3C2 3C2 3C2 3C2	3PS3 3PS3 A DRIVE 46 3C3-PH 3C3 3C3 3C3 3C3 A DRIVE 52	4P2 4P2 4P2 47 2C4 2C4 2C4 2C4 2C4 53	2P7 2P7 48 3PS1-PH 3PS1 3PS1 3PS1 3PS1	3C2-PH 3C2 3C2 3C2	2P5 2F 2F 2F
2 1 43 5 4 3 2 1 45	4P2 4P2 4P2 CANBERR 45 3C2-PH 3C2 3C2 3C2 3C2 3C2 4P1-PH	3PS3 3PS3 A DRIVE 46 3C3-PH 3C3 3C3 3C3 3C3 A DRIVE 52 3PS2-PH	4P2 4P2 4P2 47 2C4 2C4 2C4 2C4 2C4 33 3PS2-PH	2P7 2P7 48 3PS1-PH 3PS1 3PS1 3PS1 3PS1 4P1-PH	3C2-PH 3C2 3C2 3C2	2P5 2F 2F 2F
2 1 43 5 4 3 2 1 45	4P2 4P2 4P2 CANBERR 45 3C2-PH 3C2 3C2 3C2 3C2 3C2 4P1-PH 4P1	3PS3 3PS3 A DRIVE 46 3C3-PH 3C3 3C3 3C3 3C3 A DRIVE 52 3PS2-PH 3PS2	4P2 4P2 4P2 47 2C4 2C4 2C4 2C4 2C4 3PS2-PH 3PS2	2P7 2P7 48 3PS1-PH 3PS1 3PS1 3PS1 3PS1 4P1-PH 4P1	3C2-PH 3C2 3C2 3C2	2P5 2F 2F 2F
2 1 43 5 4 3 2 1 45 5 4 3 2 1	4P2 4P2 4P2 CANBERR 45 3C2-PH 3C2 3C2 3C2 3C2 3C2 4P1-PH 4P1 4P1	3PS3 3PS3 A DRIVE 46 3C3-PH 3C3 3C3 3C3 3C3 3C3 3C3 3PS2-PH 3PS2 3PS2	4P2 4P2 4P2 47 2C4 2C4 2C4 2C4 2C4 3PS2-PH 3PS2 3PS2	2P7 2P7 2P7 48 3PS1-PH 3PS1 3PS1 3PS1 3PS1 4P1-PH 4P1 4P1	3C2-PH 3C2 3C2 3C2	2P5 2F 2F 2F
2 1 43 5 4 3 2 1 45 5 4 3 2 1	4P2 4P2 4P2 CANBERR 45 3C2-PH 3C2 3C2 3C2 3C2 3C2 4P1-PH 4P1 4P1 4P1	3PS3 3PS3 3PS3 A DRIVE 46 3C3-PH 3C3 3C3 3C3 3C3 3C3 3PS2-PH 3PS2 3PS2 3PS2	4P2 4P2 4P2 47 2C4 2C4 2C4 2C4 2C4 3PS2-PH 3PS2 3PS2 3PS2	2P7 2P7 2P7 48 3PS1-PH 3PS1 3PS1 3PS1 3PS1 54 4P1-PH 4P1 4P1 4P1	3C2-PH 3C2 3C2 3C2	2P5 2F 2F 2F
2 1 43 5 4 3 2 1 45 5 4 3 2 1	4P2 4P2 4P2 CANBERR 45 3C2-PH 3C2 3C2 3C2 3C2 3C2 4P1-PH 4P1 4P1	3PS3 3PS3 A DRIVE 46 3C3-PH 3C3 3C3 3C3 3C3 3C3 3C3 3PS2-PH 3PS2 3PS2	4P2 4P2 4P2 47 2C4 2C4 2C4 2C4 2C4 3PS2-PH 3PS2 3PS2	2P7 2P7 2P7 48 3PS1-PH 3PS1 3PS1 3PS1 3PS1 4P1-PH 4P1 4P1	3C2-PH 3C2 3C2 3C2	5i 2P5. 2F 2F 2F
2 1 43 5 4 3 2 1 45 5 4 3 2 1	4P2 4P2 4P2 CANBERR 45 3C2-PH 3C2 3C2 3C2 3C2 3C2 4P1-PH 4P1 4P1 4P1	3PS3 3PS3 3PS3 A DRIVE 46 3C3-PH 3C3 3C3 3C3 3C3 3C3 3C3 3PS2-PH 3PS2 3PS2 3PS2 3PS2 3PS2	4P2 4P2 4P2 47 2C4 2C4 2C4 2C4 2C4 3PS2-PH 3PS2 3PS2 3PS2	2P7 2P7 2P7 48 3PS1-PH 3PS1 3PS1 3PS1 3PS1 54 4P1-PH 4P1 4P1 4P1	3C2-PH 3C2 3C2 3C2	2P5 2F 2F

3C2 3C2 2C4

2P5

62 PH 3C3-PH 3C3 S1 3C3	63 2C4 2C4 2C4 2C4 2C4 2C4 3PS2-PH 3PS2 3PS2	64 2P3-PH 2P3 2P3 2P3 2P3 2P3 70 4P1-PH 4P1	65 3C2-PH 3C2 3C2 3C2 3C2	66 2P5-PH 2P5 2P5 2P5 2P5 2P5			
303 31 303 31 303 31 303 31 303 ERRA DRIVE 68 PH 3PS2-PH 1 3PS2	2C4 2C4 2C4 2C4 2C4 69 3PS2-PH 3PS2	2P3 2P3 2P3 2P3 2P3 70 4P1-PH	3C2 3C2 3C2	2P5 2P5 2P5			
303 303 303 303 303 303 303 303 303 303	2C4 2C4 2C4 69 3PS2-PH 3PS2	2P3 2P3 2P3 70 4P1-PH	3C2 3C2	2P5 2P5			
3C3 3C3 ERRA DRIVE 68 PH 3PS2-PH 1 3PS2 1 3PS2	2C4 2C4 69 3PS2-PH 3PS2	2P3 2P3 70 4P1-PH	3C2	2P5			
ERRA DRIVE 68 PH 3PS2-PH 1 3PS2 1 3PS2	69 3PS2-PH 3PS2	70 4P1-PH					
ERRA DRIVE 68 PH 3PS2-PH 1 3PS2 1 3PS2	69 3PS2-PH 3PS2	70 4P1-PH	3C2	2P5			
ERRA DRIVE 68 PH 3PS2-PH 1 3PS2 1 3PS2	69 3PS2-PH 3PS2	70 4P1-PH					
68 PH 3PS2-PH 1 3PS2 1 3PS2	3PS2-PH 3PS2	4P1-PH					
PH 3PS2-PH 1 3PS2 1 3PS2	3PS2-PH 3PS2	4P1-PH					
1 3PS2 1 3PS2	3PS2						
1 3PS2 1 3PS2	3PS2						
1 3PS2							
_		4P1					
	3PS2	4P1					
1 3PS2	3PS2	4P1					
	73	7/					
1 3PS2	3PS2	4P1					
76	77	78	79	80	81	82	
PH 3C4-PH	2P2-PH	2C2	2C2	2PS1-PH	3CS1-PH	2P6-PH	
3C4	2P2	2C2	2C2	2PS1	3CS1	2P6	
6 3C4	2P2	2C2	2C2	2PS1	3CS1	2P6	
6 3C4	2P2	2C2	2C2	2PS1	3CS1	2P6	
6 3C4	2P2	2C2	2C2	2PS1	3CS1	2P6	
ERRA DRIVE							
84	85	86	87	88	89	90	91
PH 2P4-PH	3CS1-PH	2PS1-PH	2C2	2C2	2P2-PH	2P2-PH	2P4-PH
							2P4
							2P4
	3CS1	2PS1	2C2	2C2	2P2	2P2	2P4
5 2P4	3CS1	2PS1	2C2	2C2	2P2	2P2	2P4
1 1 1 1 1 1 1 1 1 1 1 1 1 1 1 1 1 1 1	PH 3C4-PH 66 3C4 66 3C4 BERRA DRIVE	PH 3PS2-PH 3PS2-PH 3PS2-PH 3PS2 3PS2 3PS2 3PS2 3PS2 3PS2 3PS2 3PS2	THE REPORT OF TH	1 72 73 74 PH 3PS2-PH 3PS2-PH 4P1-PH 1 3PS2 3PS2 4P1 21 3PS2 3PS2 4P1 22 3PS2 4P1 23 3PS2 4P1 24 3PS2 3PS2 4P1 25 76 77 78 79 PH 3C4-PH 2P2-PH 2C2 2C2 26 3C4 2P2 2C2 2C2 27 2C2 28 3C4 2P2 2C2 2C2 29 2C2 20 3C4 2P2 2C2 2C2	1 72 73 74 PH 3PS2-PH 3PS2-PH 4P1-PH 11 3PS2 3PS2 4P1 21 3PS2 3PS2 4P1 22 2C2 2C2 2PS1-PH 26 3C4 2P2 2C2 2C2 2PS1 27 3CS1 2PS1 2C2 2C2 27 3CS1 2PS1 2C2 2C2 28 3CS1 2PS1 2C2 2C2 3C2 2C2 3C3 3CS1 2PS1 2C2 2C2 3C3 3CS1 2PS1 2C2 2C2 3C3 3CS1 2PS1 2C2 2C2	1 72 73 74 PH 3PS2-PH 3PS2-PH 4P1-PH 1 3PS2 3PS2 4P1 21 3PS2 3PS2 4P1 22 3PS2 4P1 23 3PS2 3PS2 4P1 25 76 77 78 79 80 81 ERRA DRIVE 5 76 77 78 79 80 81 ERRA DRIVE 6 3C4 2P2 2C2 2C2 2PS1 3CS1	THE TRANSPORT TO THE TR

49 CANBERRA DRIVE

LEGEND

2 Bedroom				2 Bedroom Premium						2 Bedroom Premium + Study 3 Bedroom 3 E				3 Bedroom + Study 3 Bedroom Premium + Study				4 Bedroom Premium						
2C1	2C2	2C3	2C4	2C5	2P1	2P2	2P3	2P4	2P5	2P6	2P7	2PS1	2PS2	3C1	3C2	3C3	3C4	3CS1	3PS1	3PS2	3PS2-P	3PS3	4P1	4P2
646 sqft	6 sqft 678 sqft		qft 721 sqft		753 sqft			797	sqft	904 sqft		958 sqft		1012 sqft		1109	sqft		1302	sqft				
					2P1-PH	2P2-PH	2P3-PH	2P4-PH	2P5-PH	2P6-PH	2P7-PH	2PS1-PH	2PS2-PH	3C1-PH	3C2-PH	3C3-PH	3C4-PH	3CS1-PH	3PS1-PH	3PS2	PH	3PS3-PH	4P1-PH	4P2-PH
					872 sqft	926	sqft	936 sqft	872 sqft	904 sqft	893 sqft	969	sqft	1076 sqft	1163 sqft	1152 sqft	1163 sqft	1206 sqft	13	324 sqft		1313 sqft	1528	sqft

2C4

2C4

3PS1 3PS1

3PS1







2 Bedroom

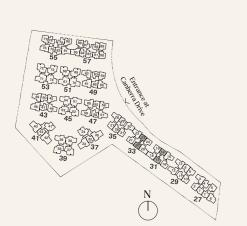
TYPE 2C1

size 60 sqm (646 sqft)

*Mirror

#01-17 to #05-17 #01-14* to #05-14* #01-23 to #05-23 #01-20* to #05-20*







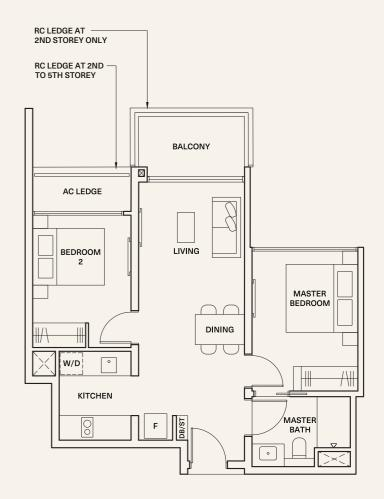
TYPE 2C2

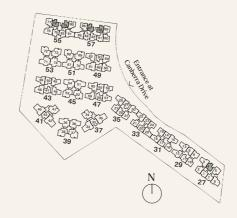
size 63 sqm (678 sqft)

*Mirror

#01-04 to #05-04 #01-79* to #05-79* #01-78 to #05-78 #01-88 to #05-88*

#01-87 to #05-87







Areas include AC ledge and balcony, where applicable. All RC ledges are non-load bearing. The plans are subjected to change as may be required by relevant authorities. All areas and measurements stated herein as approximate and subject to final survey.

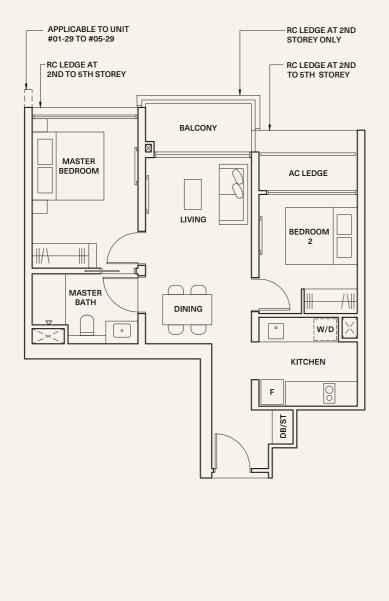
Areas include AC ledge and balcony, where applicable. All RC ledges are non-load bearing. The plans are subjected to change as may be required by relevant authorities. All areas and measurements stated herein as approximate and subject to final survey.

2 Bedroom

TYPE 2C3

size 63 sqm (678 sqft)

#01-11 to #05-11 #01-29 to #05-29



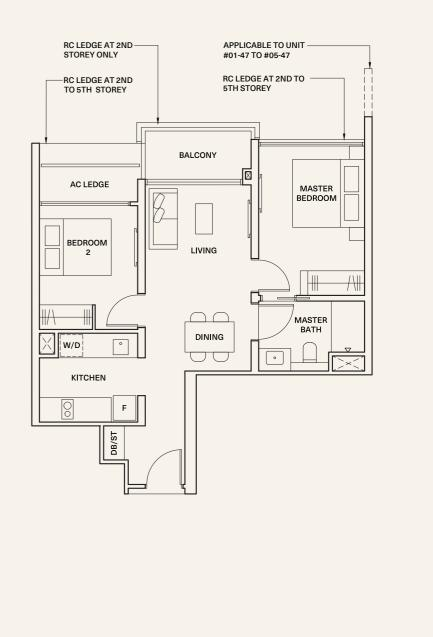
TYPE 2C4

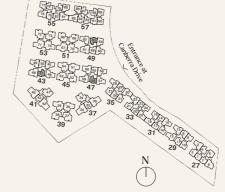
size 63 sqm (678 sqft)

Mirror

#01-47 to #05-47 #01-58* to #05-58*

#01-63 to #05-63







Areas include AC ledge and balcony, where applicable. All RC ledges are non-load bearing. The plans are subjected to change as may be required by relevant authorities. All areas and measurements stated herein as approximate and subject to final survey.

Areas include AC ledge and balcony, where applicable. All RC ledges are non-load bearing. The plans are subjected to change as may be required by relevant authorities. All areas and measurements stated herein as approximate and subject to final survey.

2 Bedroom Premium

TYPE 2C5

size 63 sqm (678 sqft)

*Mirror

#01-01 to #05-01 #01-07* to #05-07*

TYPE 2P1

size 67 sqm (721 sqft)

*Mirror

#01-21 to #04-21 #01-16* to #04-16* #01-24 to #04-24 #01-19* to #04-19* TYPE 2P1-PH

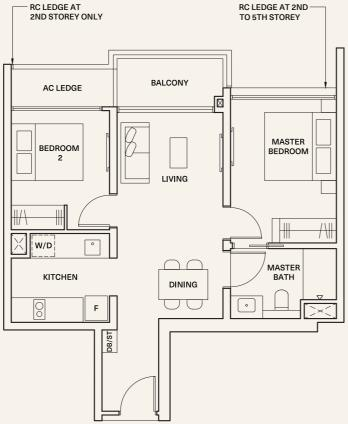
size 81 sqm (872 sqft)

Inclusive of strata void area of

14 sqm / 151 sqft above living and dining

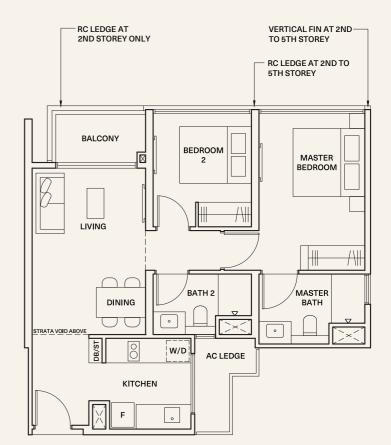
*Mirror

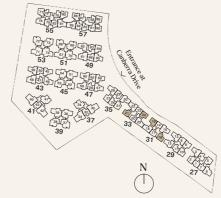
#05-21 #05-16* #05-24 #05-19*













Areas include AC ledge and balcony, where applicable. All RC ledges are non-load bearing. The plans are subjected to change as may be required by relevant authorities. All areas and measurements stated herein as approximate and subject to final survey.

Areas include AC ledge and balcony, where applicable. All RC ledges are non-load bearing. The plans are subjected to change as may be required by relevant authorities. All areas and measurements stated herein as approximate and subject to final survey.

2 Bedroom Premium

TYPE 2P2

size 70 sqm (753 sqft)

#01-02 to #04-02 #01-77* to #04-77* #01-89 to #04-89 #01-90* to #04-90* TYPE 2P2-PH

size 86 sqm (926 sqft)

Inclusive of strata void area of

16 sqm / 172 sqft above living and dining

*Mirror

#05-02 #05-77* #05-89 #05-90*

TYPE 2P3

size 70 sqm (753 sqft)

#01-31* to #04-31* #01-05 to #04-05 #02-27 to #04-27

#01-64 to #04-64

TYPE 2P3-PH

size 86 sqm (926 sqft)

Inclusive of strata void area of 16 sqm / 172 sqft above living and dining

*Mirror

#05-05 #05-31*

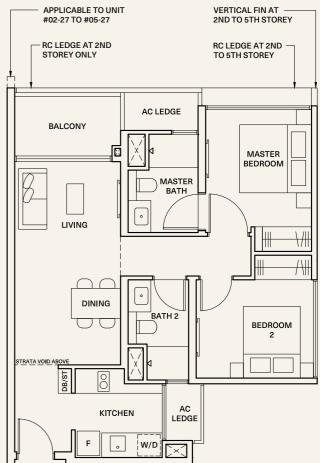
#05-27

#05-64













36

Areas include AC ledge and balcony, where applicable. All RC ledges are non-load bearing. The plans are subjected to change as may be required by relevant authorities. All areas and measurements stated herein as approximate and subject to final survey.

Areas include AC ledge and balcony, where applicable. All RC ledges are non-load bearing. The plans are subjected to change as may be required by relevant authorities. All areas and measurements stated herein as approximate and subject to final survey.

2 Bedroom Premium

TYPE 2P4

size 70 sqm (753 sqft)

*Mirror

#01-84 to #04-84 #01-91* to #04-91*

TYPE 2P4-PH

size 87 sqm (936 sqft)

Inclusive of strata void area of 17 sqm / 183 sqft above living and dining

*Mirror

#05-84 #05-91*

TYPE 2P5

size 70 sqm (753 sqft)

*Mirro

#01-08 to #04-08 #01-50* to #04-50* #01-26 to #04-26 #01-66* to #04-66*

#01-55 to #04-55

#01-83 to #04-83

TYPE 2P5-PH

size 81 sqm (872 sqft)

Inclusive of strata void area of

11 sqm / 118 sqft above living and dining

*Mirror

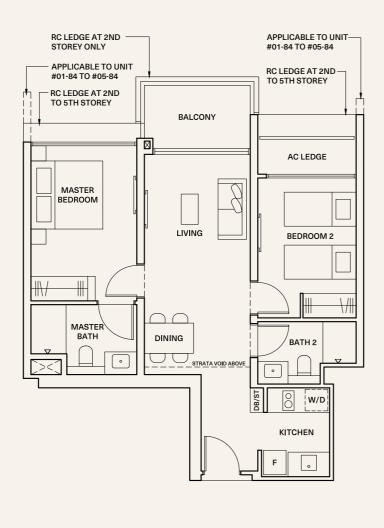
#05-08 #05-55 #05-50* #05-26 #05-83 #05-66*

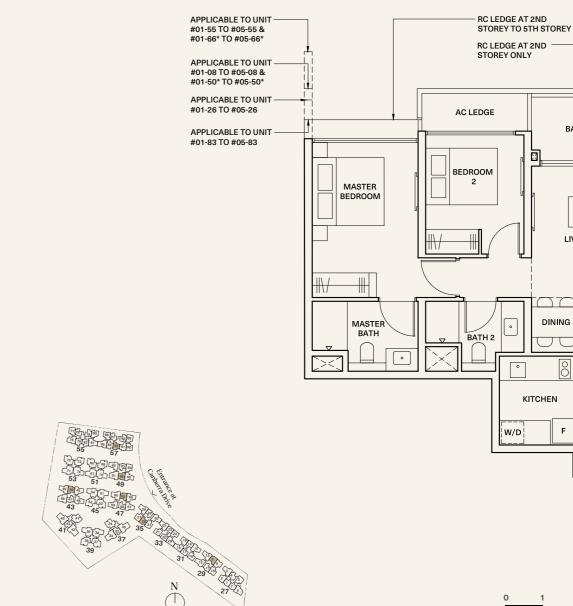
BALCONY

LIVING

STRATA VOID ABOV

37







Areas include AC ledge and balcony, where applicable. All RC ledges are non-load bearing. The plans are subjected to change as may be required by relevant authorities. All areas and measurements stated herein as approximate and subject to final survey.

2 Bedroom Premium

TYPE 2P6

size 70 sqm (753 sqft)

*Mirror

#01-75 to #04-75 #01-82* to #04-82*

TYPE 2P6-PH

size 84 sqm (904 sqft)

Inclusive of strata void area of 14 sqm / 151 sqft above living and dining

*Mirror

#05-75 #05-82*

TYPE 2P7

size 70 sqm (753 sqft)

*Mirro

#01-32 to #04-32 #01-43* to #04-43*

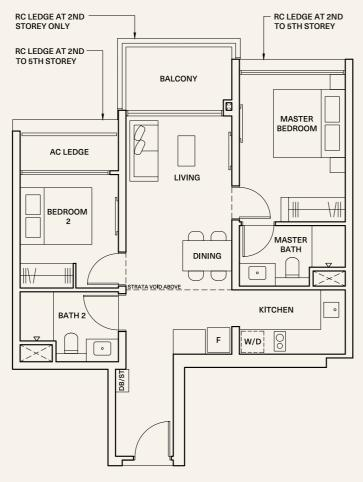
TYPE 2P7-PH


size 83 sqm (893 sqft)

Inclusive of strata void area of 13 sqm / 140 sqft above living and dining

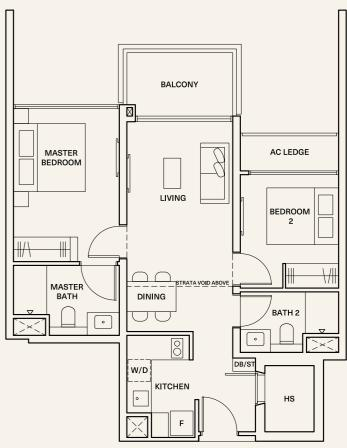
*Mirror

#05-32 #05-43*













Areas include AC ledge and balcony, where applicable. All RC ledges are non-load bearing. The plans are subjected to change as may be required by relevant authorities. All areas and measurements stated herein as approximate and subject to final survey.

Areas include AC ledge and balcony, where applicable. All RC ledges are non-load bearing. The plans are subjected to change as may be required by relevant authorities. All areas and measurements stated herein as approximate and subject to final survey.



TYPE 2PS1

size 74 sqm (797 sqft)

^kMirror

#01-86 to #04-86 #01-80* to #04-80*

TYPE 2PS1-PH

size 90 sqm (969 sqft)

Inclusive of strata void area of 16 sqm / 172 sqft above living and dining

*Mirror

#05-86 #05-80*

TYPE 2PS2

size 74 sqm (797 sqft)

*Mirro

#01-09 to #04-09 #01-10* to #04-10*

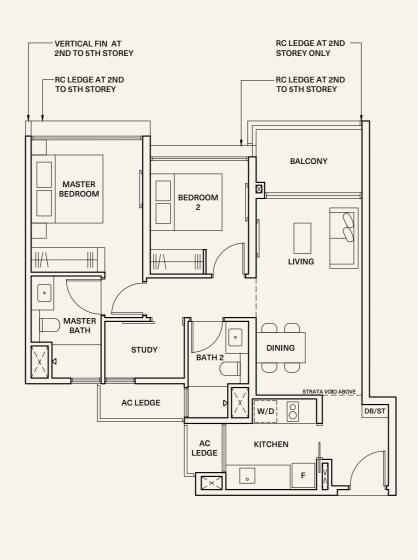
TYPE 2PS2-PH

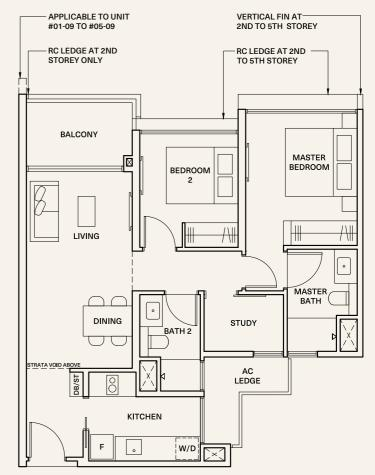
size 90 sqm (969 sqft)

Inclusive of strata void area of 16 sqm / 172 sqft above living and dining

*Mirror

#05-09 #05-10*









Areas include AC ledge and balcony, where applicable. All RC ledges are non-load bearing. The plans are subjected to change as may be required by relevant authorities. All areas and measurements stated herein as approximate and subject to final survey.

Areas include AC ledge and balcony, where applicable. All RC ledges are non-load bearing. The plans are subjected to change as may be required by relevant authorities. All areas and measurements stated herein as approximate and subject to final survey.





3 Bedroom

TYPE 3C1

size 84 sqm (904 sqft)

*Mirror

#01-25 to #04-25 #01-18* to #04-18*

TYPE 3C1-PH

size 100 sqm (1,076 sqft)

Inclusive of strata void area of 16 sqm / 172 sqft above living and dining

*Mirror

#05-25 #05-18*

*Mirror
#01-03 to #04-03 #01-15* to #04-15*
#01-13 to #04-13 #01-45* to #04-45*
#01-22 to #04-22 #01-56* to #04-56*
#02-28 to #04-28
#01-49 to #04-49

3 Bedroom

size 89 sqm (958 sqft)

#01-57 to #04-57

#01-65 to #04-65

TYPE 3C2

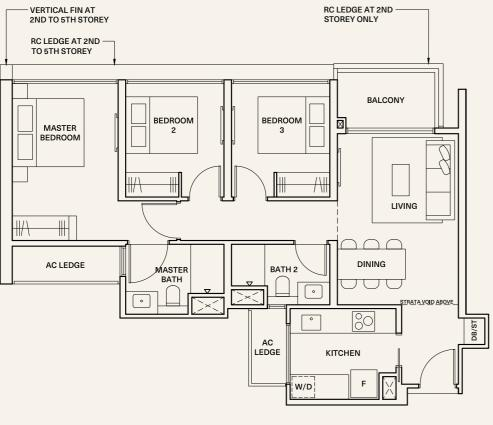
TYPE 3C2-PH


size 108 sqm (1,163 sqft)

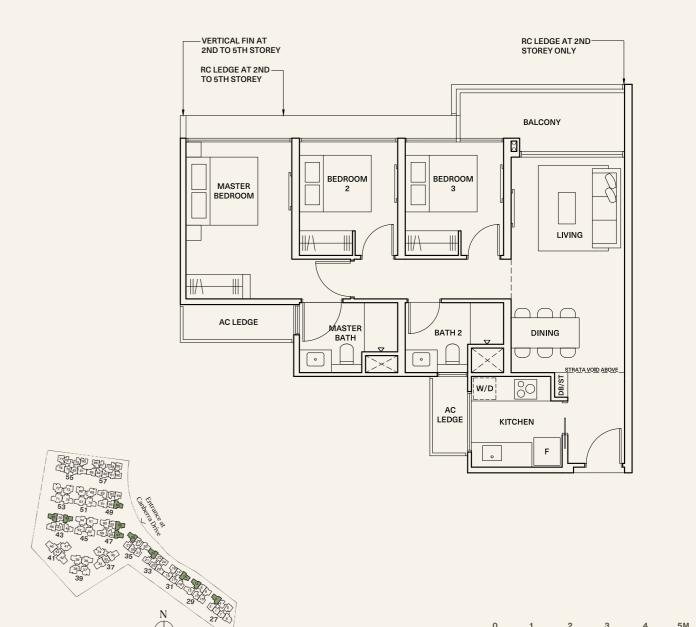
Inclusive of strata void area of 19 sqm / 205 sqft above living and dining

Mirror #05-03 #05-49 #05-15 #05-13 #05-57 #05-45* #05-22 #05-65 #05-56*

42







Areas include AC ledge and balcony, where applicable. All RC ledges are non-load bearing. The plans are subjected to change as may be required by relevant authorities. All areas and measurements stated herein as approximate and subject to final survey.

Areas include AC ledge and balcony, where applicable. All RC ledges are non-load bearing. The plans are subjected to change as may be required by relevant authorities. All areas and measurements stated herein as approximate and subject to final survey.

3 Bedroom

size 89 sqm (958 sqft)

#01-12 to #04-12

#01-30 to #04-30

#01-59 to #04-59

TYPE 3C3

TYPE 3C3-PH

size 107 sqm (1,152 sqft)

Inclusive of strata void area of

18 sqm / 194 sqft above living and dining

*Mirror

#05-46*

#05-62*

size 89 sqm (958 sqft)

#01-76 to #04-76

#01-06* to #04-06*

TYPE 3C4

3 Bedroom

size 108 sqm (1,163 sqft)

TYPE 3C4-PH

Inclusive of strata void area of 19 sqm / 205 sqft above living and dining

43

*Mirror

#05-76 #05-06*

#01-46* to #04-46*

#01-62* to #04-62*

#05-12 #05-30

#05-59

VERTICAL FIN AT 2ND TO 5TH STOREY MASTER AC LEDGE RC LEDGE AT 2ND TO 5TH STOREY REDROOM MASTER(BEDROOM BALCONY LIVING RC LEDGE AT 2ND STOREY ONLY

APPLICABLE TO UNIT VERTICAL FIN AT— 2ND TO 5TH STOREY #01-76 TO #05-76 RC LEDGE AT 2ND RC LEDGE AT 2ND -BALCONY MASTER BEDROOM AC LEDGE AC LEDGE W/D

Areas include AC ledge and balcony, where applicable. All RC ledges are non-load bearing. The plans are subjected to change as may be required by relevant authorities. All areas and measurements stated herein as approximate and subject to final survey.

Areas include AC ledge and balcony, where applicable. All RC ledges are non-load bearing. The plans are subjected to change as may be required by relevant authorities. All areas and measurements stated herein as approximate and subject to final survey.

TYPE 3CS1

size 94 sqm (1,012 sqft)

*Mirror

#01-85 to #04-85 #01-81* to #04-81*

TYPE 3CS1-PH

size 112 sqm (1,206 sqft)

Inclusive of strata void area of 18 sqm / 194 sqft above living and dining

*Mirror

#05-85 #05-81*

TYPE 3PS1

size 103 sqm (1,109 sqft)

*Mirro

#01-48 to #04-48 #01-60* to #04-60*

#01-61 to #04-61

TYPE 3PS1-PH

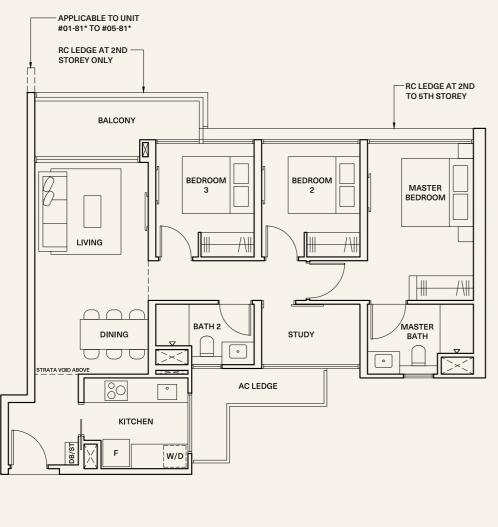
size 123 sqm (1,324 sqft)


Inclusive of strata void area of 20 sqm / 215 sqft above living and dining

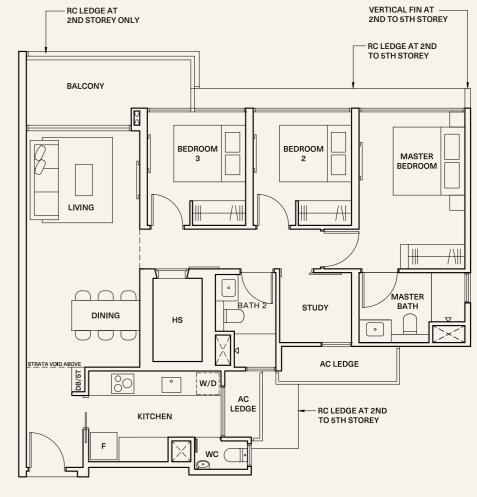
*Mirror

#05-48 #05-60*

#05-61











44

Areas include AC ledge and balcony, where applicable. All RC ledges are non-load bearing. The plans are subjected to change as may be required by relevant authorities. All areas and measurements stated herein as approximate and subject to final survey.

Areas include AC ledge and balcony, where applicable. All RC ledges are non-load bearing. The plans are subjected to change as may be required by relevant authorities. All areas and measurements stated herein as approximate and subject to final survey.

TYPE 3PS2-P

size 103 sqm (1,109 sqft)

*Mirror

#01-38 #01-37*

TYPE 3PS2

size 103 sqm (1,109 sqft)

*Mirror

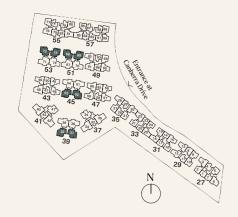
#02-38 to #04-38 #02-37* to #04-37* #01-53 to #04-53 #01-52* to #04-52* #01-69 to #04-69 #01-68* to #04-68* #01-73 to #04-73 #01-72* to #04-72*

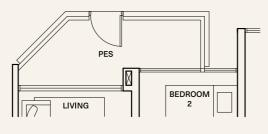
TYPE 3PS2-PH

size 123 sqm (1,324 sqft)

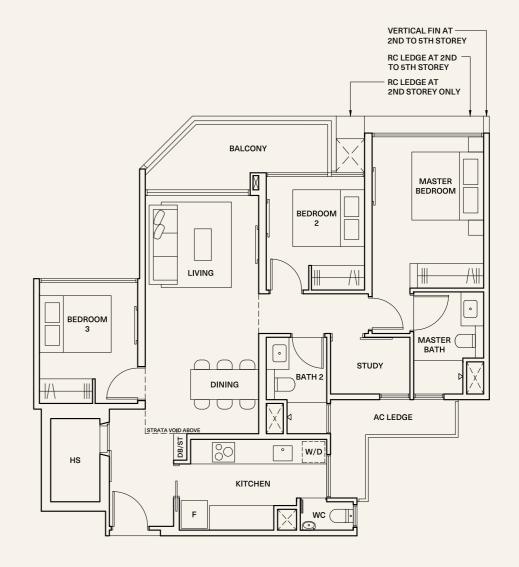
Inclusive of strata void area of 20 sqm / 215 sqft above living and dining

Mirror #05-38 #05-37 #05-53 #05-52* #05-69 #05-68* #05-73 #05-72*





Applicable to unit: #01-37* & #01-38





45

Areas include AC ledge and balcony, where applicable. All RC ledges are non-load bearing. The plans are subjected to change as may be required by relevant authorities. All areas and measurements stated herein as approximate and subject to final survey.

TYPE 3PS3

size 103 sqm (1,109 sqft)

*Mirro

#01-34 to #04-34 #01-41* to #04-41*

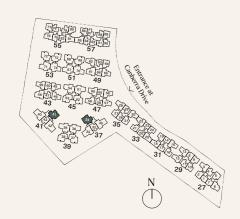
TYPE 3PS3-PH

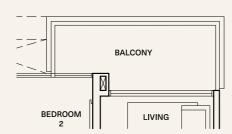
size 122 sqm (1,313 sqft)

Inclusive of strata void area of 19 sqm / 205 sqft above living and dining

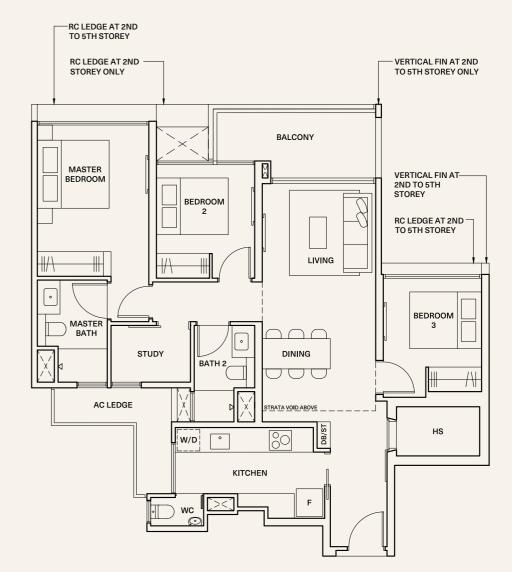
*Mirror

#05-34 #05-41*





Applicable to unit: #01-34 & #01-41*





46

Areas include AC ledge and balcony, where applicable. All RC ledges are non-load bearing. The plans are subjected to change as may be required by relevant authorities. All areas and measurements stated herein as approximate and subject to final survey.







4 Bedroom Premium

TYPE 4P1

size 121 sqm (1,302 sqft)

*Mirror

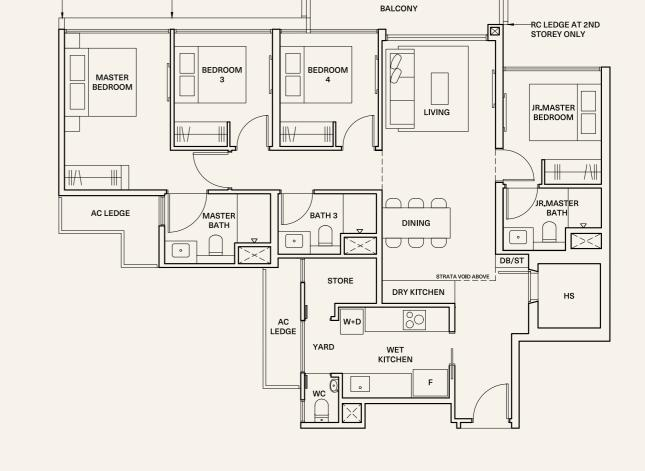
#01-39 to #04-39 #01-36* to #04-36* #01-54 to #04-54 #01-51* to #04-51* #01-70 to #04-70 #01-67* to #04-67* #01-74 to #04-74 #01-71* to #04-71*

TYPE 4P1-PH

size 142 sqm (1,528 sqft)

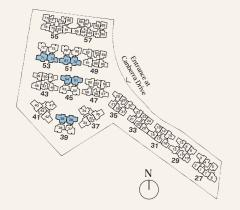
Inclusive of strata void area of 21 sqm / 226 sqft above living and dining

Mirror #05-39 #05-36 #05-54 #05-51* #05-70 #05-67* #05-74 #05-71*



VERTICAL FIN AT 2ND TO 5TH STOREY

RC LEDGE AT 2ND TO 5TH STOREY





50

Areas include AC ledge and balcony, where applicable. All RC ledges are non-load bearing. The plans are subjected to change as may be required by relevant authorities. All areas and measurements stated herein as approximate and subject to final survey.

4 Bedroom Premium

TYPE 4P2

size 121 sqm (1,302 sqft)

*Mirror

#01-35 to #04-35 #01-33* to #04-33* #01-42 to #04-42 #01-40* to #04-40*

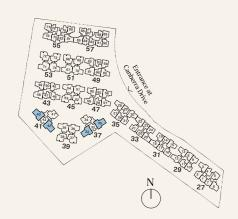
TYPE 4P2-PH

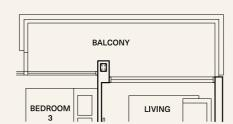
size 142 sqm (1,528 sqft)

Inclusive of strata void area of 21 sqm / 226 sqft above living and dining

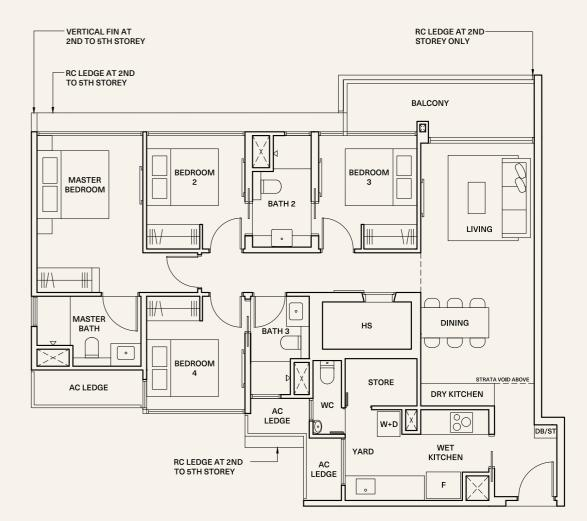
*Mirror

#05-35 #05-33* #05-42 #05-40*





Applicable to unit: #01-33*, #01-35, #01-40* and #01-42





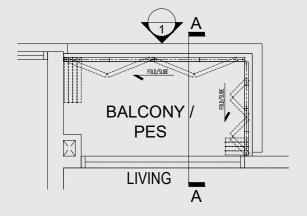
51

Areas include AC ledge and balcony, where applicable. All RC ledges are non-load bearing. The plans are subjected to change as may be required by relevant authorities. All areas and measurements stated herein as approximate and subject to final survey.

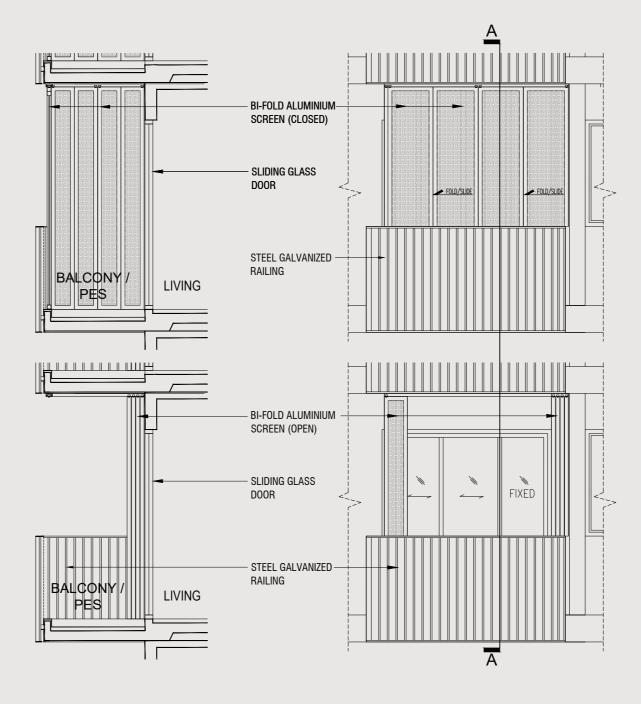
Annexure A

Approved Balcony / PES Screen

Typical Plan of Balcony / PES Screen

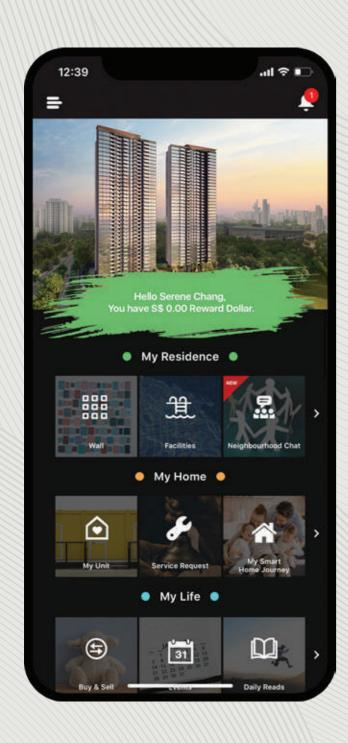


Section A-A Elevation 1
(Typical Section of Balcony / PES With Screen) (Typical Elevation of Balcony / PES Screen)



Safe & Smart Homes

No detail goes unnoticed in making your everyday more convenient and enjoyable in a clean and safe environment. Have the comforts of innovative technology and features that make living effortless and seamless.





UV CleanAir

Air in elevator cabins is regularly sanitised and purified for safer use



Facility Booking

Book condominium facilities via mobile app and gain access to facilities via access card



Rent & Ride a Bike

Instant booking and ride



Smart Home Hub

- Manage your smart devices
- Remote surveillance
- 2-Way audio communication



Smart Aircon Control

Set on/off, temperature, fan speed, mode and time schedule from mobile device



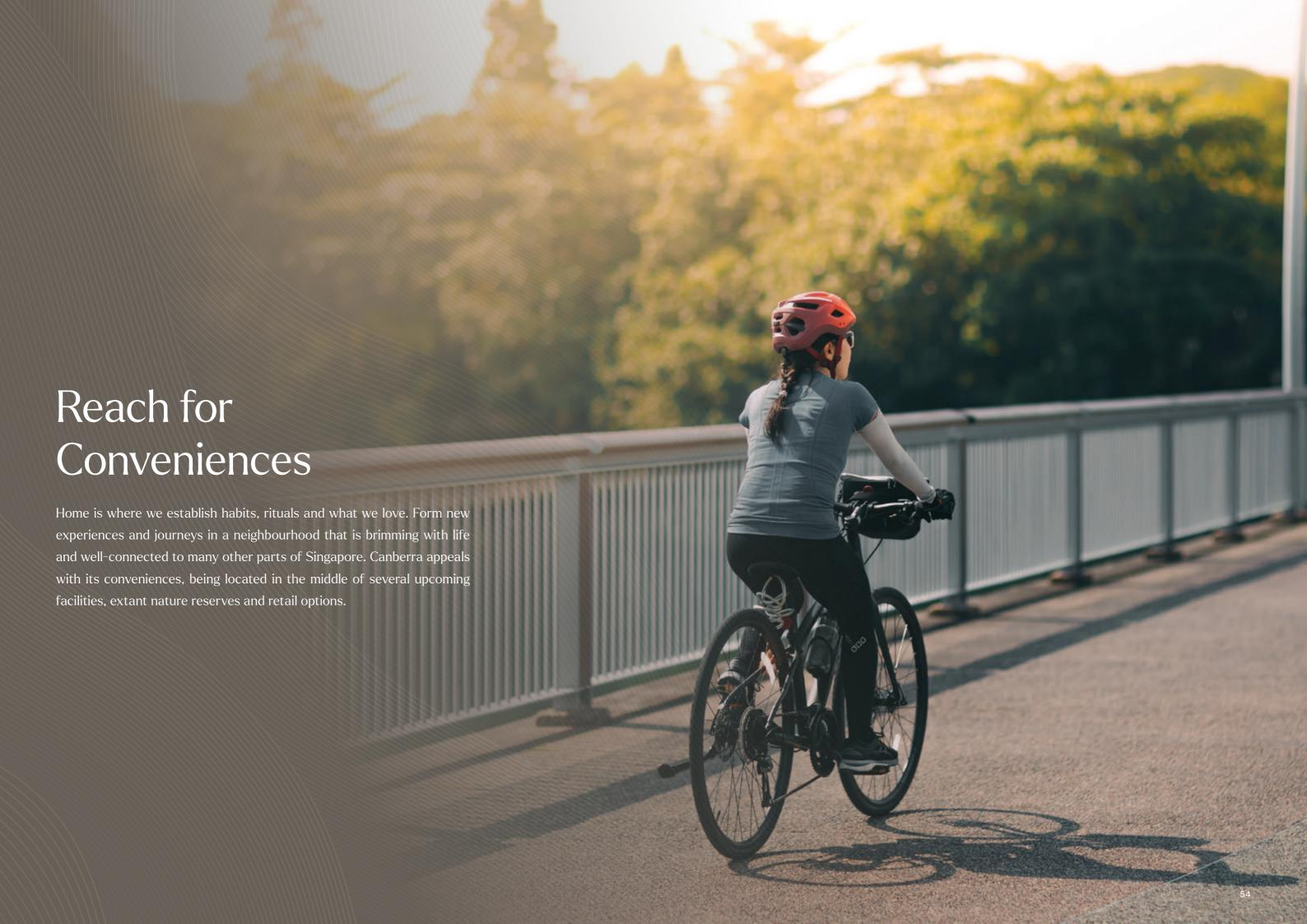
Digital Door Lock Set

Unlock door via fingerprint, PIN code, mobile app, mechanical key and access card



Visitor E-invite

Pre-register your visitors and send them a QR code





Connectivity

WELL CONNECTED

Canberra MRT Station is right at your doorstep, getting you quickly on the North-South Line and beyond.



NORTH-SOUTH CORRIDOR

With the upcoming North-South Expressway (NSE), commuting to and from the City takes as fast as 20 minutes, as travel times are expected to reduce by up to 30%.





Eases traffic on the Central Expressway (CTE)



Most direct route from North to the City, cuts travel time by up to 30%



Dedicated bus lanes to streamline travel time to and from the city



Intersects with Seletar Expressway (SLE), Pan-Island Expressway (PIE) & East Coast Parkway (ECP)



Cycling trunk routes to and from the city



21.5km expressway catering for expected rise in traffic demand from the North



Better connectivity to other regions of Singapore

5 Mins walk to Canberra MRT Station



3 Stops to Woodlands MRT Station



8 Mins drive to Lower Seletar Reservoir



27 Mins drive to Orchard Road



Upcoming Bukit Canberra

Embrace a new chapter of the Canberra neighbourhood. The maturing estate will soon feature an integrated sport and community hub, Bukit Canberra, which boasts lively green spaces and sought-after amenities such as a hawker centre, polyclinic, senior care centre, indoor sports hall and more.






57





*Images for illustration purposes only.





Learn

Enrichment centres guide the learning and growth of your child.





SUPERMARKET

Conveniences

Grab essentials and necessities with ease at a local supermarket chain.

39 RETAIL & DINING SPACES

Food Paradise & Retail Therapy

Widen your dining and retail options with a choice selection of restaurants and shops.



Lifestyle Conveniences


There is always more for the entire family to enjoy. Nearby malls and hawker centres offer a myriad of lifestyle conveniences and gastronomic delights. Hang out at the newly revamped Chill @ Chong Pang Community Club with 3 swimming pools, a gym and other new facilities.



Northpoint City



Chong Pang Market & Food Centre



Causeway Point



Chill @ Chong Pang Community Club



Sembawang Shopping Centre

Education Spaces

Live close to a number of established educational institutions, with a childcare right within the development.

PRIMARY EDUCATION

Chongfu School



Canberra Primary School



Wellington Primary School



Sembawang Primary School



CHILDCARE

Childcare @ The Watergardens



SECONDARY EDUCATION

Chung Cheng High School



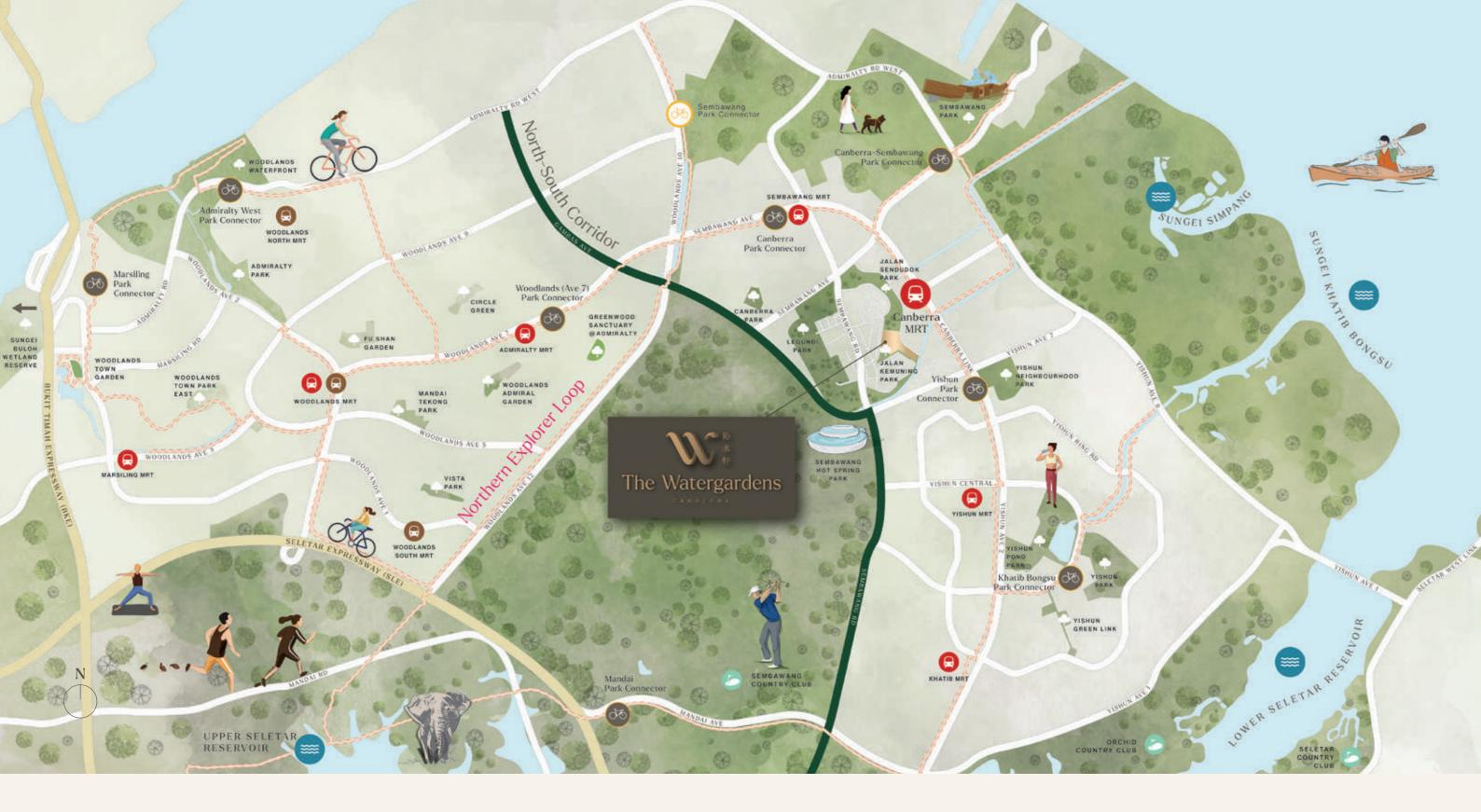
60

TERTIARY EDUCATION

Republic Polytechnic







The Green Surrounds

Planning a weekend has never been easier. Make a cycling trip along the park connectors or walk the dogs at pockets of gardens and parks minutes within your reach. Adventurous ones can go deeper into the mangroves for a kayak, or trek the scenic Northern Explorer Loop.






Leisurely paddle through the dense thickets of mangroves at Sungei Simpang to spot wildlife, or bond with friends over a range of thrilling water sports at the Lower Seletar Reservoir.







Lower Seletar Reservoir Park



Sembawang Park



Sembawang Hot Spring Park

Parks

Take home a one-of-a-kind experience as you dip yourselves at the Sembawang Hot Spring Park. Or take in the profuse colours of dawn and dusk on the winding boardwalks and natural beaches along the Northern coasts.

Connect with the Great Singapore Outdoors





A Thriving Region of Growth

A key threshold between Singapore and Johor Bahru, the North Coast will be a burgeoning site of waterfront development in the coming years. The Northern Agri-Tech and Food Corridor will boost the economy and interface with the residential node at the junction of the North-South and Thomson-East Coast Lines.

NORTH COAST INNOVATION CORRIDOR



Woodlands Regional Centre

Largest regional centre in the North, with 700,000m² of commercial space.



Woodlands North Coast

70 hectares of land for mixed-use business and lifestyle precinct.



Seletar Aerospace Park

Home to over 60 MNCs and local aerospace enterprises with potential tenant pool.





Northern Agri-Tech and Food Corridor

A new economic corridor of the North will strengthen and enhance the strategic ecosystem of Lim Chu Kang's farms, Republic Polytechnic and the Senoko Food Zone to create new opportunities for Singapore's Agri-Food industry. With innovative design and new technology coming together, coupled with changing demographics of the region, the economic growth of the North is expected to accelerate in coming years.

*Images for illustration purposes only.

Upcoming Woodlands Regional Centre

The Woodlands Regional Centre is situated within the Northern Agri-Tech and Food Corridor, and will springboard a diverse mix of office, retail, business park and industrial spaces to revitalise the agri-tech ecosystem, bringing many job opportunities to residents of the North.



Credit: JTC

Mixed-Use Development at Woodlands Avenue 2

An upcoming mixed-use commercial development that will house a station on the Thomson-East Coast Line, granting residents faster access to the city.

JTC Food Hub @ Senoko

A seven-storey, ramped up development clustering food sector SMEs to support the food industry.

Find out more



Credit: JTC

Woodlands North Coast

A vibrant mixed-use precinct masterplanned and master-developed by JTC. It will cater new flexible industrial spaces, allowing for businesses to pursue both knowledge-intensive developments and light manufacturing operations.

Find out more



Credit: JTC

WoodsVista Gallery & North Coast Vista

Cyclist-friendly pedestrian spines that will connect several public spaces drawing people to the bustling waterfront.



Credit: JTC

Progress with a Growing Region



Upcoming Woodlands Health Campus

The Woodlands Health Campus will deliver frontline solutions to healthcare with new SMART technologies and is fully integrated with a hospital, specialist outpatient clinics and long-term care facilities.



1800 Beds



7.66 Hectares



Walking distance to
Woodlands South MRT



Integrated Acute & Community Hospital



Specialist Outpatient Clinics



Long-term Care Facilities



Artificial Intelligence to reduce medical errors




Online Services
(Check-in, Registration & Payment)




Social and Restorative Gardens designed by NParks



Robotic automation for backend logistics (e.g. Food Service, Housekeeping)





UOL Group Limited



CLAVON

UOL Group Limited (UOL) is one of Singapore's leading public-listed property companies with total assets of about \$20 billion. The Company has a diversified portfolio of residential, commercial developments and investment properties, hotels and serviced suites in Asia, Oceania, Europe and North America. With a track record of over 50 years, UOL strongly believes in delivering product excellence and quality service in all its business ventures. UOL, through its hotel subsidiary Pan Pacific Hotels Group Limited, owns three acclaimed brands namely "Pan Pacific", PARKROYAL COLLECTION and PARKROYAL. The Company's Singapore-listed property subsidiary, Singapore Land Group Limited, owns an extensive portfolio of prime commercial assets and hotels in Singapore.



Kheng Leong Company



MEYERHOUSE


Incorporated in 1949, Kheng Leong Company began operations as an international commodity with spice trading company. Over the years, the company has kept pace with the changing business landscape and has evolved as an investment group with interest in property development and real estate investment.

Today, the Kheng Leong Group has a growing portfolio of development projects and business interests, through direct investment or collaborations with strategic partners, that spans across the Asia Pacific region from Shanghai and Hong Kong to Sydney as well as London and Los Angeles.

The Group has chalked up a proven track record in developing refined residences and built up a brand voice that connotes to quality and value. A forerunner in the development of refined cluster houses in Singapore, the Group has built up a portfolio that includes both residential developments and retail projects in choice locations and prime districts.







Singapore Land Group Limited



MON JERVOIS

Singapore Land Group Limited ("Singland" or the "Company"), formerly known as United Industrial Corporation Limited, is a leading real estate company listed since 1971. Singland's diversified portfolio comprises commercial investment properties, residential development properties, hotels and IT services.

The company's portfolio of prime commercial assets includes 2.5 million square feet of office space and 1 million square feet of retail space in Singapore. These include some of Singapore's best-known commercial and retail landmarks such as UIC Building, Singapore Land Tower, Clifford Centre, SGX Centre, The Gateway, Tampines Plaza 1 and 2, West Mall and Marina Square.

With a focus on delivering quality products of the highest standards, each of our developments is also a reflection of innovative and inspirational concepts. From setting benchmarks to building landmarks, our residential and commercial portfolios represent our dedication to creative excellence and sustainable developments.



A Premium Development by









